1500W LED Stadium Light

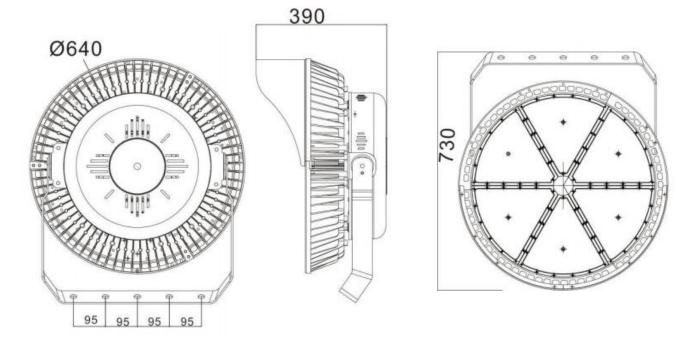
Professional LED lamp replacing 4500W Metal halide lamp High power Cree 3535 LED light source



being sold are QC passed, and reached the standard for shipment with 5 years warranty



1. Dimensional Drawing(mm)



Notes:

- 1. All dimension units are millimeters.
- 2. All dimension tolerance is $\pm 1 \text{ mm}$ unless otherwise noted.

2. Features

- Cree SMD 3535 LED, Single LED Package Design
- System Design Integrating Power Supply, LED Light Engine, and Heat Sink
- Over Current, Over Voltage, Over Heat, Thunder Protection
- Choice of Correlated Color Temperatures
- (Specification Re-Defined Accordingly)
- Long lifespan for LED 50,000 hrs
- 100%Recycle,No Pollution,and UV,IR

3. Specification

Optical

Input Voltage

Power Consumption

Power Factor

Surge Fixed Current

Power Efficiency

EMI Grade

Protection

90~295V AC, 50/60Hz ≦1500W (of Total System)

≧0.95

Pass

Deviation < 1%

>90%

EMI Class B

Over Current/Over Voltage/Over Heat/Thunder Protection

>160lm/W

Luminance Efficacy

Electrical

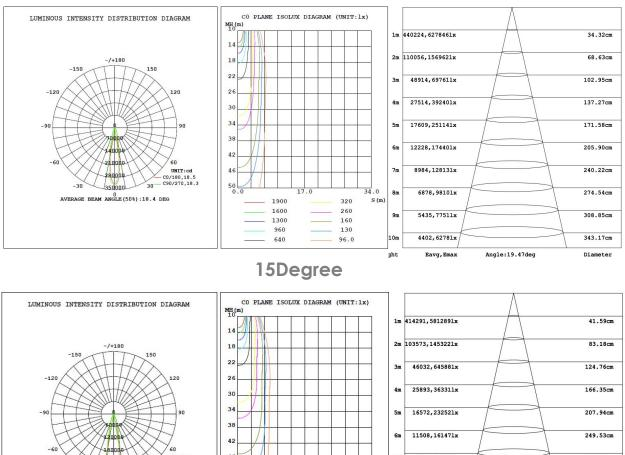
Par NO TY-TM20WL-1500W TY-TM20DW-1500W TY-TM20WW-1500W Parameter AC85V~277V 50/60HZ Inptut voltage Light Fixture 241000 239000 240000 Luminance (Im) LED type of smd 588pcs CREE 3535 **Beam Angle** 15/30° Color Temperature 5500-6500k 4000-4500k 2700-3500k Driver Meanwell driver Hlg **IP** Rating IP66

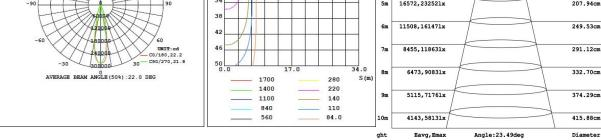
Mechanical and System

IP Level	IP66
Housing	Al alloy
Dimension	730 X640 X 390 mm
NET Weight	25Kg
Heat Solution	Convection

4. Photometry







30Degree

5. Application



Tel:+86-755-23154966 Web:

Web:www.tyledlight.com

Email:sales@tonyalight.com



6. Operation and Storage Condition

- Operation Ambient Temperature -40 to +60°C, Relative Humidity 20~90%
- Input Voltage AC85-295V, 50/60Hz
- Storage Ambient Temperature -40 to +85°C, Relative Humidity 5~95%
- Mounting Height : Suitable for 8~40m height

7. Certificate

- LED Lighting Certificated with CE
- Power System Certificated with UL
- The Whole Floodlight Certificated with CE

8. Package

- 1 Set=620X495X230MM NW:14Kg
- Carton Size : 620X495X230mm
- 1 Carton=1 Set Net Weight:14Kg

9. Assembly and Installation

• Assembly-Electricity

- Blue : Line
- Brown : Neutral

Yellow-Green : Ground

Installation

The entire series of LED flood light are designed with wide range voltage, the voltage range is ac85-265volts, the frequency is 50/60Hz.

Yellow-Green(G)

Blue (L) Brown(N)

- > Installation tool: A adjustable wrench group.
- Installation Steps :
 - 1. Tighten Axle Screw, and Locate Screw
 - 2. Connecting the power line of LED Flood Light to the power supplier ,finish the installation procedure.

10. The installation notices

- 3. No necessary using other devices for LED Flood light installation such as stabilizer, regulator and so on.
- 4. Opening the light and lifting the buckle is unallowable. Soaking in the water is unallowable.

11.Warning

- Do Not Use Other Devices for LED Floodlight Installation Such as Stabilizer, Regulator ... etc
- Do Not Open the Light Engine
- Do Not Soak the Floodlight into Water

- Do Not Light up the System Without Grounding
- Do Not Use Dimmer

12. Warranty

- 5 Years Warranty Starts from Taking Delivery of Goods a Day. The Warranty Content Includes the Damage of All Components, Such as LED Light Source and Power Supply...etc.
- The Calculation of Warranty Period with Turn on the Light for a Day 8-10 Hours is Limited. As Everyday Longer Than 10 Hours, Then Gradually Decrease According to Comparison Warranty Time Limit.
- The Floodlight Must Operate at the Common Normal Environment. As in Order to be Faced by the Sea Road in 3 Kilometers or to Use in the Bad Environment Such as Tunnel, Warranty Period is Within 1 Year.
- This company must be authorized to have maintenance cost under the following situations.
- The Floodlight hasn't Operated According to the Stipulation Under the CommonNormal Environment and Thus causes the Breakdown Destruction.
- Damaging of the Product Are Irresistible (Disasters, Person Disaster, Earthquake, Thunder Stroke, Typhoon...etc), the Artificial Destruction (Fallen Wound, to Strike, to Hit Hard andso on), the Artificial Mistake (Losing, Wars, Not to Take Care of Properly and so on) or Other Unusual Factor Result.
- Customers or Other Guys Add Attach, The Expansion the Revision to repair by themselves.